HITACHI

Reliable solutions

ZAXIS135us



HYDRAULIC EXCAVATOR

Model Code: ZX135US-5B Engine Rated Power: 73.4 kW Operating Weight: 13 300 - 14 900 kg Backhoe Bucket ISO Heaped: 0.45 - 0.59 m³



WALK AROUND

CONTENTS

4-5 Performance

Enhanced power, torque and speed ensure the optimum performance of every Hitachi machine.

6-7 Productivity

Hitachi excavators have a high impact on efficiency but a low impact on the environment.

8-9 Comfort

The cab of the new Hitachi excavators provides a safe and comfortable work space.

10-11 Durability

Hitachi is renowned for manufacturing high-quality machines that can meet the demands of the toughest job sites.

12-13 Maintenance

Easily accessible features for cleaning and routine maintenance maximise the availability of the ZAXIS 135US.

14-15 Hitachi Support Chain

A wide range of after-sales services and support options is available to all our customers.

16-22 Specifications

Higher productivity

The HIOS III hydraulic system achieves higher productivity with better fuel consumption than the conventional ZAXIS model, which helps to reduce costs.

Added durability

The strengthened brackets on the boom foot are equipped with bushes to withstand rugged environments.

Faster movement

The arm recirculation cancel and hydraulic boosting systems increase the arm speed during operation.

Enhanced lifting performance

Power boost and auto power boost allow the machine to perform powerful digging and lifting



The design of the new Hitachi ZAXIS 135US excavator is inspired by one aim - empower your vision.

It delivers on five key levels: performance, productivity, comfort, durability and reliability. We recognise that fleet owners require high-quality, efficient machines that can work effectively, even in challenging conditions. We also realise that operators need a safer, user-friendly work space, and a machine that can respond to their skills with speed and precision. And to achieve a satisfying result, on time, on budget and to a high standard, we have aimed to maximise availability of the new ZAXIS 135US with easy maintenance features and the Hitachi Support Chain after-sales programme.





PERFORMANCE

Like all new ZAXIS models, the ZAXIS 135US has been designed to deliver an outstanding performance on the job site, with increased productivity, enhanced manoeuvrability and reduced fuel consumption. It is extremely versatile and ideal for working on a wide variety of projects, especially where space is limited. The short-tail swing radius makes it suitable for urban and road construction sites, as well as forestry and demolition applications.



Enhanced power and speed set a new standard on the job site







Lower fuel with high productivity

Winning tenders and meeting production targets are highly competitive processes for you to develop your business. The choice of construction machinery is of paramount importance and your success relies on the productivity and efficiency of your equipment.

The latest advanced hydraulic and electronic technologies are central to our goal of delivering a significant saving on fuel costs with the new low-emission engine. We are delighted that HIOS III hydraulics allow you to achieve 7% less fuel consumption in PWR mode – than the previous ZAXIS P-mode – while maintaining a high level of productivity at the same time*.

Furthermore, a reduction of 19% in fuel consumption is also possible in ECO mode*. This still delivers a relatively high level of productivity using the same amount of fuel.

A wider range of applications

More compact than conventional models, the ZAXIS 135US is suitable for working on a wide variety of job sites, especially where space is limited, namely on urban and road construction projects, and in forestry and demolition. It delivers increased operating efficiency in confined areas thanks to minimal protrusions at both the front and rear of the machine. A truck can be positioned closer to the tracks, for example, which boosts loading efficiency.

* Based upon typical work pattern collected via Global e-Service

Higher level of performance

The success of your business is influenced by the productivity and efficiency of your equipment. Ultimately, your investment in Hitachi construction machinery can help you to meet production targets and compete successfully to win tenders within your market.

The hydraulic boosting system and other hydraulic systems enable the arm roll-in speed to increase when the load is relatively low. Our tried-and-tested power-boost feature has also increased by 5% to deliver an enhanced level of excavating performance and lifting power.

The versatility of the ZAXIS 135US may be evidenced by the attachment support system, with 11 modes that can be registered on the monitor for the easy fitment of different attachments.

- 7% reduction in fuel consumption (PWR mode vs ZX-3 P-mode)*
- 19% reduction in fuel consumption (ECO mode vs ZX-3 P-mode)*
- HIOS III hydraulic system high productivity and lower fuel consumption
- Attachment support system
- Power-boost
- Increased lifting capacity
 - Short-tail swing radius



PRODUCTIVITY

Although the ZAXIS 135US has been created to help increase productivity levels on the job site, it has also been designed to have a reduced impact on the environment. The new excavator has been equipped with powerful and innovative features, allowing it to operate efficiently and in a sustainable way. In this way, it contributes to a safer and more pleasant working environment, and to the profitability of your business.



Striking a balance between powerful and sustainable efficiency







Sustainable efficiency

We are dedicated to the sustainable development of the Hitachi product range, particularly for use on urban job sites. Therefore, the new ZAXIS 135US is a sign of our commitment to minimizing the impact of construction machinery on the environment in compliance with EU emission control Stage IIIB.

The ZAXIS 135US has been fitted with a muffler filter to capture air pollutants, which is automatically burnt thanks to an oxidation catalyst and exhaust temperature control. The variable geometry turbocharger and high volume-cooled EGR (Exhaust Gas Recirculation) also help to reduce nitrous oxide levels.

As well as reducing emissions, the ZAXIS 135US's Auto Shut-down helps to prevent fuel wastage and lowers the level of noise in the cab.

In addition, all resin parts on the new ZAXIS medium excavator range are suitable for recycling and clearly marked for ease of use in this process.

Powerful efficiency

We are also focusing on finding the right balance between people, planet and profit. So, we have assessed the total cost of ownership for the new ZAXIS 135US to ensure that your new machine contributes to the profitability of your business.

The powerful new-generation Stage IIIB-compliant engine in the ZAXIS 135US delivers higher productivity, with greater fuel efficiency and is fitted with state-of-the-art controls throughout all of the components.

Hitachi excavators are renowned for their powerful and reliable performance, especially when there are daily targets and ultimate deadlines to meet on busy job sites. The latest range of ZAXIS models have been designed for increased productivity without burdening the environment through sustainable operations.


- Powerful and sustainable
- Stage IIIB-compliant engine
- Muffler filter that captures particulate matter
- Variable geometry turbocharger
- High volume-cooled EGR system

- Environmentally friendly design
- Auto Shut-down fuel saving for carbon dioxide reduction



COMFORT

When we consulted operators and owners about the most important factors to be considered during the design of the new ZAXIS excavators, a comfortable working environment ranked high on the list. The cab of the ZAXIS 135US benefits from user-friendly features, excellent all-round visibility and expanded leg room. The overall aim was to make working long shifts on the job site easier and more enjoyable for our customers.



Inside and out, the new ZAXIS excavators lead the way







From the comfort of the cab

After a long shift on a road construction site or in the quarry, you need to feel ready to enjoy the rest of your day. Hitachi has taken the lead in operator comfort with the new ZAXIS 135US, so that you can do just that.

The adjustable air-suspension seat features a new sliding mechanism with the capacity to be moved back further than ever before. The space underneath the monitor has also been expanded to allow for more leg room.

All-round visibility

Busy construction sites demand your full attention to avoid unnecessary damage or health and safety issues. The enhanced visibility – especially down the right-hand side of the new ZAXIS – will also save you time (and money), thanks to the latest innovations from Hitachi.

The repositioning of the monitor and door enhances your view, as well as making access to and from the cab much easier. The latest rear-view camera offers a closer view of the counterweight to reduce the blind spot.

User-friendly functionality

Hitachi has invested heavily in the advanced technology inherent within the new ZAXIS. The power remains firmly at your fingertips thanks to the functionality of the colour monitor and ergonomic controls.

The new multi-function LCD monitor has a large seven-inch screen that is easy to view. It provides a wide range of useful technical information, including a clear indication of the machine's status and settings with multi-lingual support in up to 32 languages. The monitor and ergonomically designed switches have been grouped together within easy reach of your right hand. The proportional switch in the new, optional, auxiliary function lever allows easy control of the front attachment.

Enjoy your work

Time flies when you're having fun, but we also realise that a happy operator is also a more productive one. That's why we have renewed our focus on providing a relaxed and enjoyable working environment within the cab.

The controls for the AM/FM stereo radio are now adjustable from the colour monitor. An auxiliary terminal has also been added to the sound system, so that you can work efficiently and smoothly to your favourite music via devices such as MP3 players and the inclusion of storage for an MP3 player.

- High-spec ROPS cab
- Enhanced visibility
- New colour LCD monitor
- Easily accessible real-time information

- Expansive leg room
- Ergonomically designed control panel
- Auxiliary terminal and storage for an MP3 player



DURABILITY

Hitachi is renowned for developing machines that are built to cope with the most rigorous working conditions. This is due to the several decades of experience gained in manufacturing high-quality construction equipment that is relied upon by our customers around the world. The new ZAXIS 135US is the result of continuous development by Hitachi and incorporates the latest advancements in technology, ensuring its reliability and durability on the toughest job sites.



Build to conquer tough working environments







Durable parts

The new ZAXIS 135US has been designed to operate in the most challenging of working conditions. Tough job sites require reliable machines, which deliver increased levels of availability and productivity. The bottom line is that you will enjoy a lower cost of ownership thanks to the durability of our excavators.

The strengthened boom foot on each new ZAXIS 135US is a good example. The bracket on the boom foot has been equipped with bushings to enhance their durable characteristics and withstand the rigours of long hours in rugged environments.

A filter-type high-performance water separator is provided standard. It captures moisture in fuel, even from fuel which contains a large amount of moisture.

Reinforced main frame

The front idler and adjuster cylinder have been reinforced on the ZAXIS 135US for added durability. In addition, mud no longer sticks to the adjuster cylinder.

Reliability has been further addressed with increase in the welded section parts that comprise the X-beam. The travel motor brackets' upper and lower plates have been extended, which has delivered a 40% reduction in stress. The D-section frame skirt has been enlarged for higher durability.

ROPS-compliant cab

The pressurised and ROPS-compliant CRES II (Center pillar reinforced structure) cab prevents the penetration of dust and protects you from the potential risks of the job site. The Roll-over Protective Structure (ROPS) is designed to protect the operator in the unlikely event of the machine tipping or rolling over.

- Proven Hitachi quality
- More than 40 years of expertise
- Strengthened front attachment
- Reinforced main frame



MAINTENANCE

To ensure the optimum performance of your new Hitachi ZAXIS excavator, it's now easier than ever to carry out routine maintenance, cleaning and service checks. The new ZAXIS 135US has been designed with several features that are quickly and conveniently accessible from ground level, and others have been repositioned so they are easier to reach. This means that you can spend less time on maintenance and more time on the work you enjoy.



Keep working for longer thanks to user-friendly accessible features







Easy access

We have made life easier for you by introducing a range of convenient features integrated within the new ZAXIS range of excavators. Our engineers have assessed your requirements and integrated a number of time-saving factors for routine maintenance.

Using the technology within the multi-function LCD monitor you can check engine oil volumes and see the warning light that appears when the hydraulic oil and fuel filters are due for replacement. In addition, you can set the routine service schedule to help prevent breakdowns each time the ignition switch is turned on.

On the exterior of the ZAXIS 135US, the air conditioning condenser can be easily opened for cleaning the condenser and radiator. Severe blockages can also be cleared by blowing air through the convenient one-touch openable upper cover above the radiator.

From ground level, you can replace the fuel filters, engine oil filter and air cleaner, and other work is aided by non-slip steps for easy access to the upper structure of the machine.

Easy cleaning

We believe that easy routine maintenance enhances the levels of productivity and availability for your machine. That's why we have designed the ZAXIS 135US with a series of convenient and quick solutions, so that you can enjoy long, trouble-free days on the job site.

The interior anti-dust filter is a good example of these initiatives. It has been placed on the outside of the air conditioning condenser and fuel cooler, and away from the fan so that dust and particles can be caught evenly without them collecting in one place.

The cooling package has been placed in parallel.

- Global e-Service monitors muffler filter
- Daily checks from ground level
- Oil volumes checked from the operator's seat
- Quick and easy service access



SUPPORT CHAIN

As soon as you become a Hitachi customer, you can rely on first-class after-sales service from your authorised dealer. Hitachi provides extensive support to each of the dealers within the Australian network, so that they can ensure your ZAXIS 135US continues to meet your requirements and exceed expectations. To further protect your investment in Hitachi construction machinery, we have introduced the Hitachi Support Chain after-sales programme. This gives you the flexibility to create a tailor-made service plan from the following key-areas, "links" in the chain of service available from Hitachi via your local dealer.







A flexible after-sales programme created to protect your investment

Global e-Service

The new ZAXIS excavator is equipped with a GPRS communication system*. This sends a wide range of machine data to the Hitachi main server. Via the Global e-Service database, you will have remote access to all of this data. All you need is an internet connection and your Global e-Service log-in details.

Global e-Service enables you and your dealer to download and share this data, helping you to remotely manage your fleet. The online facility also helps your dealer to proactively advise you on preventive maintenance and related special offers.

The latest information on the ZAXIS excavator is available 24/7 and includes operational data, such as the number of working hours, fuel consumption figures, working modes and location. This helps you to reduce running costs, plan jobs efficiently and keep up to date with machine maintenance – to ensure optimum performance and minimal downtime.

Technical support

The professional and highly trained Hitachi service team combines the global expertise and knowledge of Hitachi Construction Machinery with your local language and culture. We take a proactive approach towards customer service by continuously training our dealer personnel, so that the available global knowledge is passed on to each individual technician in our dealer network.

Extended warranty and service contracts

Every new Hitachi model is covered by a full manufacturer's warranty. However, your ZAXIS excavator may require extra protection due to severe working conditions or to reduce equipment repair costs. To meet these demands, our dealers offer the option of a unique extended warranty programme (HELP – Hitachi Extended Life Program) and comprehensive service contracts – the most effective way to optimise the performance of your new ZAXIS excavator.

Parts and remanufactured components

Hitachi offers different lines of parts and components to suit your specific needs. In addition to our range of genuine parts, there are other options available:

- If your machines have been working for several years, Hitachi can offer a second line of genuine parts as an attractively priced solution.
- For that highly demanding application or climate, Hitachi provides a line of parts with extra performance.
- When you are looking for an economical solution for preventive replacements, remanufactured components are the best option.

Whatever choice you make, you can be assured of the renowned Hitachi quality and warranty to give you added peace of mind.

Your Hitachi dealer can supply you with more details on each of the above parts lines.



* The GPRS communication system is standard equipment for new ZAXIS excavators, however, the availability of the communication system depends on licensing regulations in your country. Please contact your Hitachi dealer for more information or to apply for a Global e-Service account.

- Check each of your machines from your office 24/7
- Have a remote insight into fuel consumption
- Check the current and previous locations and movements of your machine(s)
- See maintenance status and items due for renewal on each of your machines
- Receive e-mail notifications for any machine alerts, unexpected movements and so on

SPECIFICATIONS

ENGINE Model Isuzu AM-4JJ1X Type 4-cycle water-cooled, common rail direct injection Aspiration Variable geometry turbocharged, intercooled, cooled EGR After treatment Muffler filter No. of cylinders 4 Rated power ISO 14396 77.0 kW at 2 000 min-1 ISO 9249, net 73.4 kW at 2 000 min⁻¹ EEC 80/1269, net 73.4 kW at 2 000 min⁻¹ Maximum torque 374 Nm at 1 600 min⁻¹ Piston displacement 2.999 L Bore and stroke 95.4 mm x 104.9 mm Batteries 2 x 12 V / 58 Ah

HYDRAULIC SYSTEM

Hydraulic Pumps

Main pumps	2 variable displacement axial piston pumps
Maximum oil flow	2 x 117 L/min
Pilot pump	1 gear pump
Maximum oil flow	33.6 L/min

Hydraulic Motors

Travel	2 variable displacement axial piston motors
Swing	1 axial piston motor

Relief Valve Settings

Implement circuit	34.3 MPa
Swing circuit	32.3 MPa
Travel circuit	34.3 MPa
Pilot circuit	4.00 MPa
Power boost	36.3 MPa

Hydraulic Cylinders

	Quantity	Bore	Rod diameter
Boom	2	105 mm	70 mm
Arm	1	115 mm	80 mm
Bucket	1	100 mm	70 mm

UPPERSTRUCTURE

Revolving Frame

D-section frame for resistance to deformation.

Swing Device

Axial piston motor with planetary reduction gear is bathed in oil. Swing circle is single-row. Swing parking brake is spring-set/hydraulic-released disc type.

Swing speed	13.3 min ⁻¹
Swing torque	33 kNm

Operator's Cab

Independent spacious cab, 1 005 mm wide by 1 675 mm high, conforming to ISO* Standards.

UNDERCARRIAGE

Tracks

Heat-treated connecting pins with dirt seals. Hydraulic (grease) track adjusters with shock-absorbing recoil springs.

Numbers of Rollers and Shoes on Each Side

Upper rollers	1
Lower rollers	7
Track shoes	44

Travel Device

Each track driven by 2-speed axial piston motor. Parking brake is spring-set/hydraulic-released disc type. Automatic transmission system: High-Low.

Travel speeds	High: 0 to 5.5 km/h
---------------	---------------------

Low: 0 to 3.3 km/h

Maximum traction force 117 kN

SOUND LEVEL

Sound level in cab according to ISO 6396	LnA 60	dB(V)
g .	. црд 03	UD(A)
External sound level according to ISO 6395 and		
FLL Directive 2000/14/FC	I w/Δ 99	dR(A)

SERVICE REFILL CAPACITIES

Fuel tank	. 220 L
Engine coolant	
Engine oil	
Swing device	
Travel device (each side)	
Hydraulic system	
Hydraulic oil tank	

^{*} International Organization for Standardization

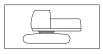
WEIGHTS AND GROUND PRESSURE

Operating Weight and Ground Pressure

			ZAXIS 135US		ZAXIS 135US with blade (optional)	
Shoe type	Shoe width	Arm length	kg	kPa	kg	kPa
		2.10 m	13 300	42	14 300	45
	500 mm	2.52 m	13 400	42	14 400	45
		3.01 m	13 500	42	14 400	45
		2.10 m	13 600	35	-	-
Triple grouser	600 mm	2.52 m	13 700	36	_	-
9. 2 2 2 2	3.01 m	13 800	36	-	-	
	700 mm	2.10 m	13 800	31	_	-
		2.52 m	13 900	31	-	-
	3.01 m	14 000	31	-	-	
		2.10 m	13 400	41	14 400	45
Pad crawler	Pad 500 mm	2.52 m	13 500	42	14 500	45
	3.01 m	13 600	42	14 500	45	
Rubber 500		2.10 m	13 800	43	14 800	46
	500 mm	2.52 m	13 800	43	14 900	46
•		3.01 m	14 000	43	14 900	46

Including 0.50 m³ (ISO heaped), bucket weight (410 kg) and counterweight (3 600 kg).

Basic Machine Weight and Overall Width



Excluding front end attachment, fuel, hydraulic oil and coolant etc. Including counterweight.

		ZAXIS 135US			S with blade onal)
Shoe type	Shoe width	Weight	Overall width	Weight	Overall width
	500 mm	10 800 kg	2 490 mm	11 800 kg	2 490 mm
Triple grouser	600 mm	11 100 kg	2 590 mm	-	-
9	700 mm	11 300 kg	2 690 mm	-	_
Pad crawler	500 mm	10 900 kg	2 490 mm	11 900 kg	2 490 mm
Rubber pad	500 mm	11 300 kg	2 490 mm	12 300 kg	2 490 mm

Components Weight

	Weight
Counterweight	3 600 kg
Boom 4.60 m (with arm cylinder and boom cylinder)	1 300 kg
Arm 2.10 m (with bucket cylinder)	490 kg
Arm 2.52 m (with bucket cylinder)	540 kg
Arm 3.01 m (with bucket cylinder)	610 kg
Bucket 0.50 m³	410 kg

BUCKET AND ARM DIGGING FORCE

	ZAXIS 135US						
Arm length	2.10 m	2.52 m	3.01 m				
Bucket digging force* ISO		104 kN					
Bucket digging force* SAE		91 kN					
Arm crowd force* ISO	77 kN	69 kN	61 kN				
Arm crowd force* SAE	74 kN	67 kN	60 kN				

^{*} At power boost

BACKHOE ATTACHMENTS

Boom and arms are of welded, box-section design. 4.60 m boom, and 2.10 m and 2.52 m and 3.01 m arms are available. Bucket is of welded steel structure. Side clearance adjust mechanism provided on the bucket joint bracket.

Buckets

Capacity	\\/i	dth			Recommendation					
Сараспу	٧٧١	Width No. Of teeth Weight		Weight	ZAXIS 135US					
ISO heaped	Without side cutters	With side cutters			Arm 2.10 m	Arm 2.52 m	Arm 3.01 m			
0.45 m ³	800 mm	920 mm	5	390 kg	©	©	0			
0.50 m ³	890 mm	1 010 mm	5	410 kg	©	©	10			
0.59 m ³	950 mm	1 070 mm	5	430 kg	©	0	_			

^{*1} With 700 mm shoes only

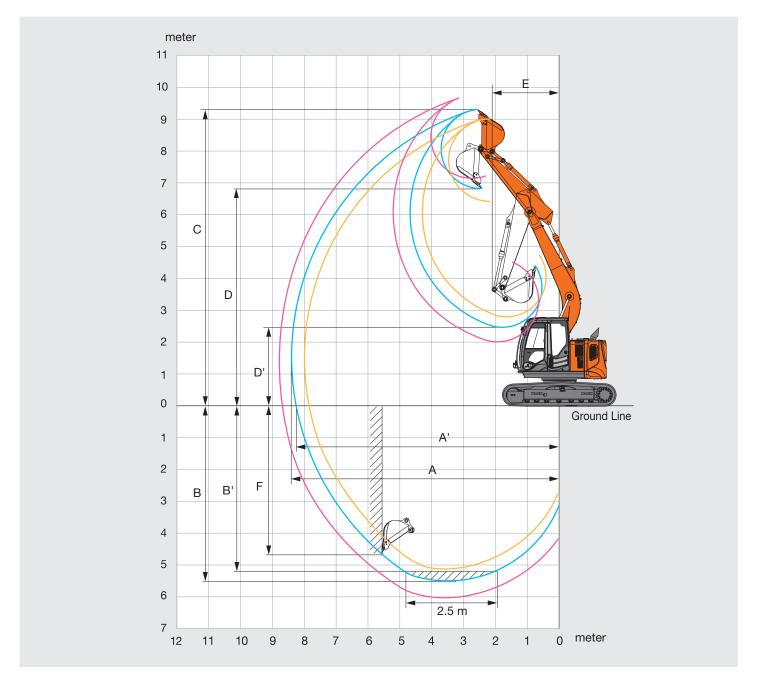
[©] Suitable for materials with density of 2 000 kg/m³ or less

O Suitable for materials with density of 1 600 kg/m³ or less

⁻ Not applicable

SPECIFICATIONS

WORKING RANGES

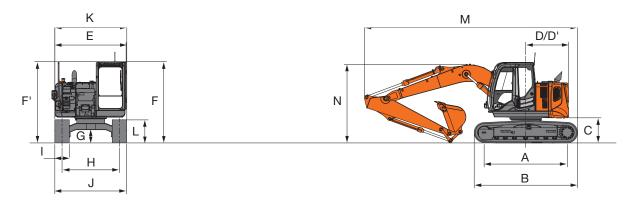


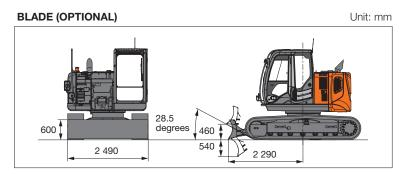
Unit: mm

		ZAXIS 135US	
Arm length	2.10 m	2.52 m	3.01 m
A Max. digging reach	8 020	8 390	8 860
A' Max. digging reach (on ground)	7 870	8 240	8 720
B Max. digging depth	5 070	5 490	5 980
B' Max. digging depth (2.5 m level)	4 820	5 270	5 790
C Max. cutting height	9 020	9 290	9 690
D Max. dumping height	6 550	6 830	7 220
D' Min. dumping height	2 870	2 470	2 080
E Min. swing radius	2 000	2 110	2 450
F Max. vertical wall digging depth	4 430	4 730	5 190

Excluding track shoe lug

DIMENSIONS





Unit: mm

	ZAXIS 135US	ZAXIS 135US with blade (optional)
A Distance between tumblers	2 8	80
B Undercarriage length	3 5	80
* C Counterweight clearance	84	40
D Rear-end swing radius	1 4	90
D' Rear-end length	1.4	.90
E Overall width of upperstructure	2 4	80
F Overall height of cab	2 7	90
F' Over height of upperstructure	2 7	90
* G Min. ground clearance	4-	10
H Track gauge	1 9	90
I Track shoe width	G 5	500
J Undercarriage width	2 4	90
K Overall width	2 4	.90
* L Track height with triple grouser shoes	79	90
M Overall length		
With arm 2.10 m	7 360	7 890
With arm 2.52 m	7 370	7 900
** With arm 3.01 m	7 390	7 290
N Overall height of boom		
With arm 2.10 m	2 7	90
With arm 2.52 m	2 7	90
** With arm 3.01 m	2 7	80

^{*} Excluding track shoe lug ** For transport pin position

G: Triple grouser shoe

LIFTING CAPACITIES

- Notes: 1. Ratings are based on ISO 10567.
 2. Lifting capacity does not exceed 75% of tipping load with the machine on firm, level ground or 87% full hydraulic capacity.
 3. The load point is the center-line of the bucket pivot mounting pin on the arm.
 4. *Indicates load limited by hydraulic capacity.
 5. 0 m = Ground.

A: Load radius

B: Load point height C: Lifting capacity

For lifting capacities, subtract bucket and quick hitch weight from lifting capacities without bucket.

ZAXIS 135US								🗖 Rati	ing over-fro	nt 🕮 I	Rating over	side or 36	0 degrees	Unit : kg
	Load					Load ra	idius m							
Conditions	point		.5	3.	0	4	.5	6.	.0	7.	5	F	At max. reach	1
	height m	ů		ů		ů		ů		ů		ů		meter
Boom 4.60 m	6.0					*4 150	3 490					*2 980	2 900	5.01
Arm 2.10 m	4.5			*5 030	*5 030	*4 310	3 430	*3 130	2 150			*2 710	2 110	6.07
Counterweight	3.0			*7 500	6 010	4 920	3 250	3 140	2 110			*2 680	1 800	6.62
3 600 kg	1.5					4 680	3 030	3 050	2 020			2 540	1 690	6.79
Shoe 500 mm	0 (Ground)			*5 300	5 240	4 530	2 900	2 980	1 960			2 600	1 720	6.61
	-1.5	*5 000	*5 000	*8 660	5 260	4 500	2 870	2 980	1 960			2 950	1 940	6.05
	-3.0			*6 700	5 400	4 590	2 950					*3 830	2 590	4.98
Boom 4.60 m	6.0					*3 670	3 550					*2 430	*2 430	5.50
Arm 2.52 m	4.5			*3 930	*3 930	*3 920	3 480	3 220	2 180			*2 260	1 910	6.48
Counterweight	3.0			*6 620	6 180	*4 730	3 290	3 150	2 110			*2 250	1 650	6.99
3 600 kg	1.5			*6 790	5 470	4 710	3 050	3 050	2 020			2 340	1 550	7.15
Shoe 500 mm	0 (Ground)			*6 130	5 200	4 520	2 880	2 960	1 940			2 390	1 570	6.98
	-1.5	*4 720	*4 720	8 940	5 180	4 460	2 820	2 930	1 910			2 660	1 740	6.46
	-3.0	*8 600	*8 600	*7 440	5 290	4 500	2 870					3 400	2 220	5.47
Boom 4.60 m	6.0					*3 140	*3 140	*2 360	2 210			*2 080	*2 080	6.10
Arm 3.01 m	4.5					*3 440	*3 440	3 260	2 210			*1 950	1 680	6.99
Counterweight	3.0			*5 270	*5 270	*4 280	3 340	3 170	2 130			*1 940	1 470	7.47
3 600 kg	1.5			*8 410	5 610	4 740	3 080	3 050	2 010	2 160	1 420	*2 040	1 390	7.62
Shoe 500 mm	0 (Ground)			*6 630	5 190	5 410	2 870	2 940	1 920			2 140	1 400	7.46
	-1.5	*4 140	*4 140	*8 620	5 090	4 410	2 780	2 880	1 860			2 340	1 530	6.97
	-3.0	*7 200	*7 200	*8 140	5 150	4 420	2 790	2 920	1 890			2 870	1 870	6.07
	-4.5			*5 390	5 380	*3 260	2 950					*3 250	2 940	4.51

ZAXIS 135US BLADE (ABOVE GROUND)

Rating over-front Rating over-side or 360 degrees Unit: kg

	Load					Load ra	dius m					٨	t max. reacl	2
Conditions	point	1.	5	3.	0	4.	5	6.	.0	7.	.5	A	it max. reaci	1
	height m	ů	-	ů	-	ů	-	ů	-	ů	-	ů	-	meter
Boom 4.60 m	6.0					*4 150	3 740					*2 980	*2 980	5.01
Arm 2.10 m	4.5			*5 030	*5 030	*4 310	3 690	*3 130	2 330			*2 710	2 280	6.07
Counterweight	3.0			*7 500	6 460	4 910	3 500	3 130	2 280			2 670	1 960	6.62
3 600 kg	1.5					4 670	3 290	3 040	2 200			2 530	1 840	6.79
Shoe 500 mm	0 (Ground)			*5 300	*5 300	4 520	3 150	2 970	2 140			2 590	1 880	6.61
	-1.5	*5 000	*5 000	*8 660	5 720	4 480	3 120	2 970	2 140			2 940	2 120	6.05
	-3.0			*6 700	5 850	4 570	3 200					*3 830	2 810	4.98
Boom 4.60 m	6.0					*3 670	*3 670					*2 430	*2 430	5.50
Arm 2.52 m	4.5			*3 930	*3 930	*3 920	3 740	3 210	2 360			*2 260	2 070	6.48
Counterweight	3.0			*6 620	*6 620	*4 730	3 540	3 140	2 290			*2 250	1 790	6.99
3 600 kg	1.5			*6 790	5 930	4 690	3 300	3 030	2 190			2 330	1 690	7.15
Shoe 500 mm	0 (Ground)			*6 130	5 650	4 500	3 140	2 950	2 120			2 380	1 720	6.98
	-1.5	*4 720	*4 720	8 910	5 630	4 440	3 080	2 920	2 090			2 640	1 900	6.46
	-3.0	*8 600	*8 600	*7 440	5 740	4 490	3 120					3 390	2 420	5.47
Boom 4.60 m	6.0					*3 140	*3 140	*2 360	*2 360			*2 080	*2 080	6.10
Arm 3.01 m	4.5					*3 440	*3 440	3 250	2 390			*1 950	1 830	6.99
Counterweight	3.0			*5 270	*5 270	*4 280	3 590	3 160	2 300			*1 940	1 610	7.47
3 600 kg Shoe 500 mm	1.5			*8 410	6 070	4 720	3 330	3 030	2 190	2 150	1 560	*2 040	1 520	7.62
	0 (Ground)			*6 630	5 640	4 490	3 120	2 930	2 090			2 130	1 530	7.46
	-1.5	*4 140	*4 140	*8 620	5 540	4 390	3 030	2 870	2 040			2 330	1 670	6.97
	-3.0	*7 200	*7 200	*8 140	5 610	4 400	3 040	2 910	2 070			2 860	2 040	6.07
	-4.5			*5 390	*5 390	*3 260	3 200					*3 250	3 190	4.51

ZAXIS	135US	BLADE	(ON	GROUND
	10000		1011	GI IOOIAD

	Load					Load ra	dius m		ng over-froi			-side or 360					
Conditions	point	1.	.5	3.	0	4.	.5	6.	0	7.	5	Α	t max. reach	ו			
Conditions	height m	ů	-	ů	-	ů	-	ů	-	ů	-	ů	-	meter			
Boom 4.60 m	6.0					*4 150	3 740					*2 980	*2 980	5.01			
Arm 2.10 m	4.5			*5 030	*5 030	*4 310	3 690	*3 130	2 330			*2 710	2 280	6.07			
Counterweight	3.0			*7 500	6 460	*5 090	3 500	*4 210	2 280			*2 680	1 960	6.62			
3 600 kg	1.5					*5 950	3 290	*4 510	2 200			*2 820	1 840	6.79			
Shoe 500 mm	0 (Ground)			*5 300	*5 300	*6 320	3 150	*4 620	2 140			*3 170	1 880	6.61			
	-1.5	*5 000	*5 000	*8 660	5 720	*5 980	3 120	*4 150	2 140			*3 910	2 120	6.05			
	-3.0			*6 700	5 850	*4 600	3 200					*3 830	2 810	4.98			
Boom 4.60 m	6.0					*3 670	*3 670					*2 430	*2 430	5.50			
Arm 2.52 m	4.5			*3 930	*3 930	*3 920	3 740	*3 540	2 360			*2 260	2 070	6.48			
Counterweight	3.0			*6 620	*6 620	*4 730	3 540	*3 980	2 290			*2 250	1 790	6.99			
3 600 kg	1.5			*6 790	5 930	*5 690	3 300	*4 360	2 190			*2 370	1 690	7.15			
Shoe 500 mm	0 (Ground)			*6 130	5 650	*6 230	3 140	*4 580	2 120			*2 650	1 720	6.98			
	-1.5	*4 720	*4 720	*9 100	5 630	*6 110	3 080	*4 370	2 090			*3 230	1 900	6.46			
	-3.0	*8 600	*8 600	*7 440	5 740	*5 110	3 120					*3 800	2 420	5.47			
Boom 4.60 m	6.0					*3 140	*3 140	*2 360	*2 360			*2 080	*2 080	6.10			
Arm 3.01 m	4.5					*3 440	*3 440	*3 350	2 390			*1 950	1 830	6.99			
Counterweight 3 600 kg	3.0			*5 270	*5 270	*4 280	3 590	*3 690	2 300			*1 940	1 610	7.47			
	1.5			*8 410	6 070	*5 330	3 330	*4 140	2 190	*2 530	1 560	*2 040	1 520	7.62			
Shoe 500 mm	0 (Ground)			*6 630	5 640	*6 060	3 120	*4 470	2 090			*2 250	1 530	7.46			
	-1.5	*4 140	*4 140	*8 620	5 540	*6 170	3 030	*4 460	2 040			*2 660	1 670	6.97			
	-3.0	*7 200	*4 200	*8 140	5 610	*5 500	3 040	*3 700	2 070			*3 580	2 040	6.07			
	-4.5			*5 390	*5 390	*3 260	3 200					*3 250	3 190	4.51			

EOUIPMENT

ENGINE Air cleaner double filters • Alternator 50 A Auto idle system Auto shut-down control Cartridge-type engine oil filter Cartridge-type fuel main filter Cartridge-type fuel pre-filter Dust-proof indoor net Dry-type air filter with evacuator valve • (with air filter restriction indicator) ECO/PWR mode control Electrical fuel feed pump Engine oil drain coupler • Engine warm-up device Fan guard Fuel cooler High performance water separator Isolation-mounted engine Maintenance free pre-cleaner • Radiator, oil cooler and intercooler Radiator reserve tank

HYDRAULIC SYSTEM

III DINAGEIG GIGIEM	
Auto power lift	•
Control valve with main relief valve	•
Extra port for control valve	•
Full-flow filter	•
High mesh full flow filter with restriction indicator	0
Hose rupture valve for arm	•
Hose rupture valve for boom	•
Pilot filter	•
Power boost	•
Suction filter	•
Variable relief valve for breaker&crusher	•
Work mode selector	•

CAB All-weather sound suppressed steel cab AM-FM radio • Ashtrav Auto control air conditioner • Auxiliary function lever (breaker or 0 assist) AUX. terminal and storage Cigarette lighter 24 V • CRES V (center pillar reinforced structure) cab • Drink holder with hot & cool function Electric double horn • • Engine shut-off switch Equipped with reinforced, tinted (green colour) glass windows Evacuation hammer • Floor mat Footrest • 0 Front guard (lower mesh type) Front guard (upper mesh type) 0 Front window washer • • Glove compartment • Hot & cool box Intermittent windshield wipers • • Key cylinder light Laminated round glass window • LED room light with door courtesy • Mesh guard (Cab top) 0 OPG front guard Level II 0 (ISO10262) compliant cab OPG top guard Level II (ISO10262) compliant cab Pilot control shut-off lever • Power outlet 12 V • • Retractable seat belt Rubber radio antenna Seat: air suspension seat with heater Seat adjustment part : backrest, armrest, height and angle, slide

• : Standard equipment

MONITOR SYSTEM

Alarm buzzers: overheat, engine oil pressure, overload Alarms: overheat, engine warning, engine oil pressure, alternator, minimum fuel level, hydraulic filter restriction, air filter restriction, work mode, overload, Display of meters: water temperature, hour, fuel rate,

Other displays:

clock

work mode, auto-idle, glow, rearview • monitor, operating conditions, etc •

32 languages selection

LIGHTS

Additional boom light with cover	0
Additional cab roof front 2 lights	•
Additional cab roof rear 1 light	•
2 working lights	•

LIPPER STRUCTURE

OPPER STRUCTURE	
Batteries 2 x 58 Ah	•
Counterweight 3 600 kg	•
Electric fuel refilling pump with auto stop and filter	0
Fuel level float	•
Hydraulic oil level gauge	•
Rear view camera	•
Rear view mirror (right & left side)	•
Swing parking brake	•
Tool box	•
Undercover	•
Undercover 6.0 mm reinforced	0

O: Optional equipment

UNDERCARRIAGE	
Blade	0
Bolt-on sprocket	•
Reinforced track links with pin seals	•
Shoe: 500 mm triple grouser	•
Travel motor covers	•
Travel parking brake	•
Track undercover	•
Upper and lower rollers	•
1 track guard (each side) and hydraulic track adjuster	•
2 tracks guards (each side) and hydraulic track adjuster	0
4 tie down brackets	•

FRONT ATTACHMENTS

Arm (lower reinforced)	•
Casted bucket link A	•
Centralized lubrication system	•
Dirt seal on all bucket pins	•
Flanged pin	•
HN bushing	•
Reinforced link B	0
Reinforced resin thrust plate	•
WC (tungsten-carbide) thermal spraying	•

ATTACHMENTS

Accessories for 2 speed selector	0
Additional pump (30 L/min)	0
Assist piping	0
Attachment basic piping	•
Breaker and crusher piping	•
Pilot accumulator	•

MISCELLANEOUS

Battery disconnect switch	•
Global e-Service	•
Level indicator	•
Lockable fuel refilling cap	•
Lockable machine covers	•
Onboard information controller	•
Satellite communication system unit	•
Skid-resistant, plates and handrails	•
Standard tool kit	•
Swing alarm	0
Travel alarm	•
Travel direction mark on track frame	•

Standard and optional equipment may vary by country, so please consult your Hitachi dealer for details.

forward / back Short wrist control levers

2 speakers

left side can be opened

4 fluid-filled elastic mounts

Sun visor (front window/side window) O Transparent roof with slide curtain Windows on front, upper, lower and

MEMO







Hitachi Environmental Vision 2025 -

The Hitachi Group (the Group) released the Environmental Vision 2025 to reduce their annual carbon dioxide emissions. While the Group is committed to global production, the focus is to reduce the environmental impact of all products, and fulfil a sustainable society by tackling three goals — prevention of global warming, recycling of resources, and enhancing the ecosystem.

Reducing Environmental Impact by the New ZAXIS

Hitachi reduces carbon emissions for global warming prevention according to LCA*. The new ZAXIS exemplify the Group's commitment to the environment through features, such as the new standard mode which optimises fuel efficiency. Hitachi has long been committed to the recycling of components, such as aluminium parts in radiators and oil coolers. Resin parts are marked for recycling.

*Life Cycle Assessment - ISO 14040



Prior to operating this machine, including the satellite communication system, in a country other than the country of its intended use, it may be necessary to make modifications to the machine to ensure it complies with the local regulatory standards (including safety standards) and legal requirements of that particular country. Please do not export or operate this machine outside the country of its intended use until such compliance has been confirmed. Please contact your Hitachi dealer regarding compliance.

These specifications are subject to change without notice.

Illustrations and photos show the standard models, and may or may not include optional equipment, accessories, customer installed and modified parts, optional parts and all standard equipment with some differences in colour and features.

Before use, read and understand the Operator's Manual for proper operation.

Hitachi Construction Machinery Australia Pty., Ltd. www.hitachicm.com.au

KS-EN336AU